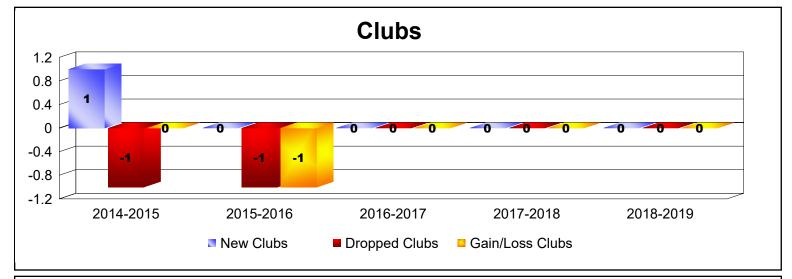
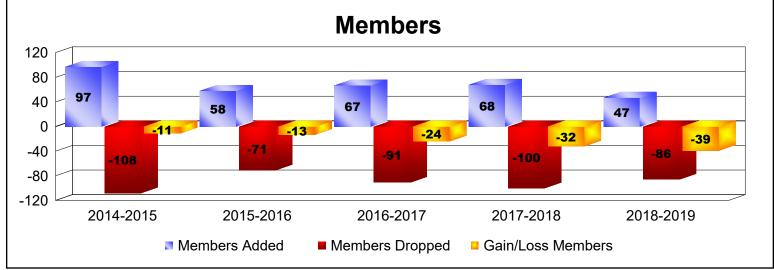
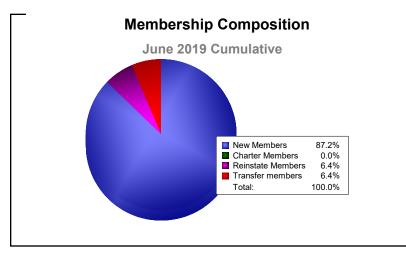
District 20 E2

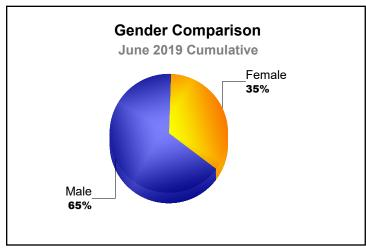
As of June 2019 Cumulative

Year	New Clubs	Dropped Clubs	Gain/ Loss Clubs	New Members	Charter Members	Reinstate Members	Transfer Members	Total Member Added	Total Members Dropped	Gain/ Loss Members
2014-2015	1	-1	0	61	33	1	2	97	-108	-11
2015-2016	0	-1	-1	48	0	5	5	58	-71	-13
2016-2017	0	0	0	62	1	1	3	67	-91	-24
2017-2018	0	0	0	61	0	0	7	68	-100	-32
2018-2019	0	0	0	41	0	3	3	47	-86	-39
Average	0	0	0	55	7	2	4	67	-91	-24









MBR0065 Page 1 of 1 10/23/2019 1:29:22PM